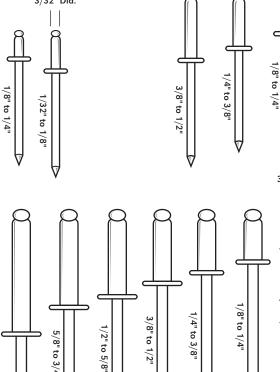
Pull Rivets

Actual Size Rivet Identification Chart Place rivet on chart, lining up rivet head with drawing. If the

rivet length is between two sizes, choose the larger size.

NOTE: Mandrel (nail portion) length does not determine rivet size.

Dome Head 3/32" Dia.





1/8" Dia.

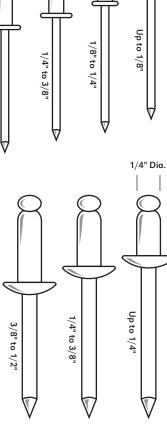
Up to 1/8"

3/16" Dia.

Up to 1/8"



1/2" to 3/4"

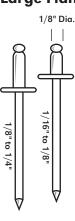


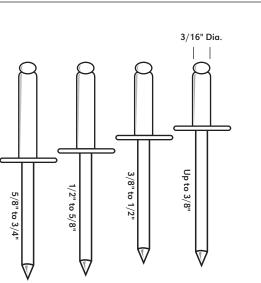
5/32" Dia.

Large Flange

5/8" to 3/4"

3/4" to 1"







1/8" Dia.

120° Countersunk Flange

